

SOFA

Inspired by a concept of elegance, comfort, and intimacy, Juliet sofa is a rounded piece supported by four steel legs and tubing.

Characterized by soft curves and balanced proportions, the backrest extends to the sides creating subtle and elegant armrests.

The highlight of this piece is represented by the carefully upholstered slopes, emphasized by horizontal bands of haute-couture stitching.

A welcoming sofa with endless comfort and elevated when displayed in wine color leather. Perfect for contemporary projects.









BED

Margot bed is a highly innovative bedroom solution linked to functional and essential shapes, resulting in a unique upholstered piece.

The wide and enveloping headboard, with its soft lines and quality details, is divided into two padded sets to favor moments of rest in both domestic settings and public venues. The stunning metallic tubing and feet, here presented in Rose Gold steel, enhance the beauty

With a minimal and distinctive style, Margot bed promises to embrace every detail of your project and intensify them for the perfect decor.

POUF

The construction of Grant pouf skillfully combines aesthetics and ergonomics to establish this as the go-to solution for every design project. Designed for various functions, Grant is available in three different sizes to accomplish the final look you've always dreamed of. It features elegant piping in each corner of the piece, gracefully matching the two contrast piping that carefully hugs the entire pouf.

Grant pouf is a classic and elegant shape without giving up ergonomic comfort.





HANGER

Distinguished by its three tall vertical tubes, Ralph is a minimalistic hanger with an industrial touch. These three tall tubes are connected by a T-shape metallic pipe on the top and bottom of the piece for incredible stability. The spotlight of this stunning design is the vintage style tray with leather detail that rotates 360°. This feature allows storage space for keys while complementing the hanger and enhancing the style of your project.

A fully metallic hanger with sophisticated design without losing the functional side demanded from a furniture piece.







BED

The unique Shelby bed is a sophisticated bed inspired by the geometric lines, angles, and shapes that we all love. The upholstered frame and its clean-cut lines are complemented by the upholstered structure and its lines, ensuring a comfortable and refined piece.

With its headboard slightly narrower at the top, this bed helps create the illusion of dimension, making your room look bigger.

A highly functional piece that guarantees perfect comfort while keeping your bedroom project harmonious and stylish.





CHAIR

Inspired by a concept of grace, comfort, and sophistication, Ruth chair is distinguished by its soft shapes and sleek design.

The wood frame and clean-cut lines are complemented by the ergonomic and convex backrest, covered in textiles or leather chosen from the wide range of Domkapa's collection. On the inner part of the back, two seams gracefully gall to join the seat cushion, resembling the beautiful silhouette of the human body.


Ruth is the perfect example of "less is more", giving attention to details while creating a timeless classic.







SOOTHING SHAPES








ARMCHAIR

Alexander is a highly innovative solution linked to a functional and quite traditional shape. A powerful and embracing structure where a high back smoothly connects to the seat cushion and ends on a swivel base. The arms and backrest on this piece slightly arch outwards, inviting everyone to sit. The highlight goes to the additional support padding in the back, held up by a metallic opulent counterweight, that can be adjusted in height and produced in a different finish.

This timeless armchair coordinates perfectly its materials in a one-of-a-kind piece, especially when presented in a cross-stitched seam.





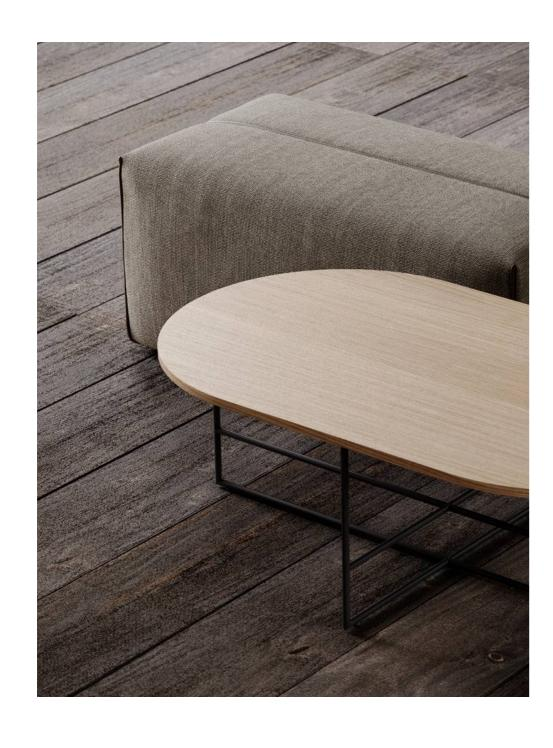
SOFA

The most recent addition to Domkapa's sofa collection, Parker expresses a straightforward aesthetics complemented by generous and welcoming proportions. Resting on slender metal feet, the wide armrest allows great comfort combined with the fully padded double cushions on the back.

The back and seat of this sofa have one thing in common: geometric and elegant vertical lines that elongate the design for a contemporary piece.

Fitting in residential and contract projects, Parker sofa can match the need of multiple styles and demands.













BED

Kelsi is an outstanding design and handcraft work, combining unique production techniques and fine materials to create a rare piece.

The wingback headboard is the focal point o this bed, rich in details.

It features two large padded cushions for extreme comfort, supported by two lavish metallic tubes. Along with the structure, you can find other small details, the result of exclusive craftsmanship.

Available in three different sizes, Kelsi bed is customizable in shape, materials, and finishes to achieve the perfect result for your design project.








ARMCHAIR

Ruth is a harmonious combination of various finishes conceived as an ideal seat both for residential and contract projects. The backrest and seat flow uninterruptedly into the armrest to create moments of great relaxation. The wooden base combines elegance and comfort. There are two lines stitched across the back for high resistance and slender design.

This piece can be combined with Ruth chair in open space concepts and contemporary design projects.












CHAIR

Carter chair with armrest is the perfect combination between traditional and contemporary lines, thickness, and delicacy.

This chair is characterized by a solid and yet comfortable seat cushion rested on a solid wood structure. Across the upholstered chair, double-top stitching divides the back of the piece for a timeless look.

A versatile chair with exclusive lines and stitching, ideal for homes settings and communities.










CHAIR

This timeless chair design is the result of a mature awareness process inspired by different ideas and experiences. Available in four distinct versions, it includes two options for armrest customization (with or without armrest) as well as two customization options for the base (four legs or a sled base). Concerning the base, you can choose a wooden or metallic finish. Meanwhile, the upholstered seat and backrest can also be customized with contrasting fabrics.

Anna chair is a playground piece for professionals, allowing endless customization options for limitless results.











BENCH

Colbert is a discreet and elegant bench perfect for contemporary settings. With a fully upholstered seat, it features both delicate single and double-top stitching as a touch of luxury. Colbert is also characterized by an intricate metallic t-shape base with four metal legs. The oval extended shape of the seat beautifully contrasts with the raw materials and lines of the structure.


This refined complementary piece goes along well alone or with any bed, combining functionality and style.












































































































































































PRODUCT INDEX

SOFAS

SOFAS





DIMENSIONS	W2000 X D820 X H730 MM
APPEARS ON PAGES	7, 9, 10



DIMENSIONS*	W3000 X D1620 X H820 MM
APPEARS ON PAGES	92, 93, 94, 97

*MODULAR SYSTEM AVAILABLE WITH VARIOUS MODULES





DIMENSIONS*	W2300 X D1100 X H820 MM
APPEARS ON PAGES	32, 33, 39, 41



DIMENSIONS*	W2300 X D950 X H880 MM
APPEARS ON PAGES	126, 127, 129, 130, 131

*AVAILABLE ON THE FOLLOWING SIZES: 2 SEATER, 3 SEATER AND CHAISE LONGUE



DIMENSIONS*	W3000 X D1000 X H755 MM
APPEARS ON PAGES	98, 99, 101, 102

*AVAILABLE ON THE FOLLOWING SIZES: 2 SEATER, 3 SEATER AND CHAISE LONGUE



DIMENSIONS*	W2300 X D1050 X H900 MM
APPEARS ON PAGES	116, 117, 119

*AVAILABLE ON THE FOLLOWING SIZES: 1 SEATER, 2 SEATER, 3 SEATER AND POUF



DIMENSIONS*	W4000 X D2800 X H800 MM
APPEARS ON PAGES	110, 111, 113, 114

*MODULAR SYSTEM AVAILABLE WITH VARIOUS MODULES



DIMENSIONS*	W3200 X D1810 X H830 MM
APPEARS ON PAGES	132, 133, 135

*AVAILABLE ON THE FOLLOWING SIZES: 2 SEATER, 3 SEATER AND CHAISE LONGUE

SOFAS



DIMENSIONS	W2930 X D1570 X H840 MM
APPEARS ON PAGES	104, 105, 106, 107, 109

ARMCHAIRS



DIMENSIONS	W880 X D900 X H960 MM
APPEARS ON PAGES	32, 33, 34, 36, 37



DIMENSIONS	W820 X D800 X H770 MM
APPEARS ON PAGES	44, 50, 53



DIMENSIONS	W710 X D880 X H800 MM
APPEARS ON PAGES	98, 100



DIMENSIONS	W820 X D830 X H650 MM
APPEARS ON PAGES	133, 134

ARMCHAIRS

ARMCHAIRS



DIMENSIONS	W720 X D770 X H820 MM
APPEARS ON PAGES	142, 143, 144, 145



DIMENSIONS	W880 X D820 X H780 MM
APPEARS ON PAGES	105, 108



DIMENSIONS	W700 X D740 X H750 MM
APPEARS ON PAGES	117, 118



DIMENSIONS	W680 X D760 X H710 MM
APPEARS ON PAGES	87, 88



DIMENSIONS	W680 X D780 X H870 MM
APPEARS ON PAGES	136, 138, 139



DIMENSIONS*	W870 X D880 X H1000 MM
APPEARS ON PAGES	78, 8

*AVAILABLE WITH PAIRABLE FOOTREST



DIMENSIONS*	W730 X D860 X H1050 MI
APPEARS ON PAGES	120, 124, 12

*AVAILABLE ON LOWER VERSION

*AVAILABLE WITH PAIRABLE FOOTREST

BEDS





DIMENSIONS*	W1800 X D2300 X H1090 MM
MATTRESS SIZE	2000 X 1600 MM
APPEARS ON PAGES	21, 22, 24, 25

^{*}AVAILABLE WITH VARIOUS MATTRESS SIZES





DIMENSIONS*	W1760 X D2250 X H950 MM
MATTRESS SIZE	2000 X 1600 MM
APPEARS ON PAGES	45, 46, 48, 49, 52

^{*}AVAILABLE WITH VARIOUS MATTRESS SIZES





DIMENSIONS*	W1850 X D2330 X H915 MM
MATTRESS SIZE	2000 X 1600 MM
APPEARS ON PAGES	6, 11, 12

^{*}AVAILABLE WITH VARIOUS MATTRESS SIZES



DIMENSIONS*	W2190 X D2300 X H1230 MM
MATTRESS SIZE	2000 X 1800 MM
APPEARS ON PAGES	82, 83, 85

^{*}AVAILABLE WITH VARIOUS MATTRESS SIZES

BEDS



DIMENSIONS*	W2060 X D2305 X H1150 MM	
MATTRESS SIZE	2000 X 1800 MM	
APPEARS ON PAGES	79, 80	

^{*}AVAILABLE WITH VARIOUS MATTRESS SIZES



DIMENSIONS*	W2010 X D2210 X H1120 MM
MATTRESS SIZE	2000 X 1800 MM
APPEARS ON PAGES	71, 74, 75

^{*}AVAILABLE WITH VARIOUS MATTRESS SIZES



DIMENSIONS*	W3090 X D2170 X H930 MM
MATTRESS SIZE	2000 X 1800 MM
APPEARS ON PAGES	86

^{*}AVAILABLE WITH VARIOUS MATTRESS SIZES

CHAIRS

AIRS



DIMENSIONS	W620 X D630 X H860 MM
APPEARS ON PAGES	56, 57, 58, 60, 6



DIMENSIONS	W630 X D580 X H820 MM
APPEARS ON PAGES	20, 27, 28



DIMENSIONS	
CHAIR	W560 X D570 X H850 MM
CHAIR WITH ARMRESTS	W560 X D570 X H850 MM
APPEARS ON PAGES	62, 63, 64, 66, 67
AVAILABLE WITH SLED METALLIC BASE	



W520 X D570 X H820 MM
148, 151

CHAIRS



DIMENSIONS	W670 X D650 X H910 MM
APPEARS ON PAGES	165, 166



DIMENSIONS	W510 X D560 X H860 MM
APPEARS ON PAGES	121, 122, 123



DIMENSIONS	
CHAIR	W620 X D660 X H850 MM
CHAIR WITH ARMRESTS	W530 X D650 X H850 MM
APPEARS ON PAGES	156, 157, 158, 159



DIMENSIONS	
CHAIR	W570 X D530 X H860 MM
CHAIR WITH ARMRESTS	W460 X D530 X H810 MM
APPEARS ON PAGES	137, 140, 141

THE DIMENSIONS AND OTHER TECHNICAL ASPECTS OF THE PIECES MAY BE CHANGED WITHOUT PRIOR NOTICE. FOR MORE DETAILED AND UPDATED INFORMATION, PLEASE DOWNLOAD THE PRODUCT TECHNICAL SHEET ON THE WEBSITE

THE DIMENSIONS AND OTHER TECHNICAL ASPECTS OF THE PIECES MAY BE CHANGED WITHOUT PRIOR NOTICE. FOR MORE DETAILED AND UPDATED INFORMATION, PLEASE DOWNLOAD THE PRODUCT TECHNICAL SHEET ON THE WEBSITE

CHAIRS



DIMENSIONS	W570 X D570 X H810 MM
APPEARS ON PAGES	160, 161, 163



DIMENSIONS	W440 X D540 X H860 MM
APPEARS ON PAGES	152, 153, 154, 155

BAR & COUNTER CHAIRS



BAR CHAIR W510 X D480 X H980 MM
COUNTER CHAIR W510 X D480 X H830 MM
APPEARS ON PAGES 149, 150



BAR CHAIR W460 X D470 X H1100 MM
COUNTER CHAIR W460 X D470 X H955 MM

APPEARS ON PAGES 170, 171



DIMENSIONS

BAR CHAIR W530 X D520 X H1010 MM

COUNTER CHAIR W530 X D520 X H860 MM

APPEARS ON PAGES 160, 161, 162



DIMENSIONS

BAR CHAIR

COUNTER CHAIR

W440 X D450 X H950 MM

W440 X D450 X H820 MM

APPEARS ON PAGES

168, 169

THE DIMENSIONS AND OTHER TECHNICAL ASPECTS OF THE PIECES MAY BE CHANGED WITHOUT PRIOR NOTICE. FOR MORE DETAILED AND UPDATED INFORMATION, PLEASE DOWNLOAD THE PRODUCT TECHNICAL SHEET ON THE WEBSITE

THE DIMENSIONS AND OTHER TECHNICAL ASPECTS OF THE PIECES MAY BE CHANGED WITHOUT PRIOR NOTICE. FOR MORE DETAILED AND UPDATED INFORMATION, PLEASE DOWNLOAD THE PRODUCT TECHNICAL SHEET ON THE WEBSITE

BAR & COUNTER CHAIRS



DIMENSIONS

APPEARS ON PAGES	164, 16
COUNTER CHAIR	W620 X D650 X H1050 MN
BAR CHAIR	W620 X D650 X H1200 MN

STOOLS





DIMENSIONS

BILLIVOIOIVO	
GRANT S	W450 X D450 X H400 MM
GRANT M	W940 X D450 X H400 MM
GRANT L	W940 X D940 X H400 MM
APPEARS ON PAGES	7, 15, 32, 40, 41, 82, 84, 137



DIMENSIONS	W500 X D500 X H450 MM
APPEARS ON PAGES	70, 77



DIMENSIONS

KATES	W480 X D480 X H450 MM
KATE L	W900 X D900 X H450 MM
APPEARS ON PAGES	111, 115



DIMENSIONS	W500 X D500 X H450 MM
APPEARS ON PAGES	20, 29

STOOLS



DIMENSIONS

APPEARS ON PAGES	99, 103
RACHEL L	Ø920 X H450 MM
RACHELS	Ø500 X H450 MM
2401151.0	g500 VIII 5



DIMENSIONS	Ø470 X H480 MM
APPEARS ON PAGES	92, 96, 127, 128

BENCHES

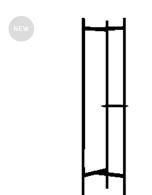




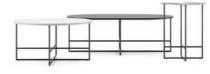
DIMENSIONS	W1540 X D450 X H450 MM
APPEARS ON PAGES	70, 73, 74

CASEGOODS

CASEGOODS

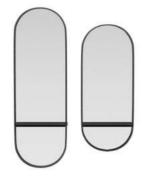


DIMENSIONS	W375 X D340 X H1500 MM
PPEARS ON PAGES	6, 16, 70, 76, 77



COFFEE TABLE	W1050 X D600 X H350 MM
SIDE TABLE LOW	Ø700 X H345 MM
SIDE TABLE TALL (WOOD TOP)	Ø400 X H511 MM
SIDE TABLE TALL (METAL TOP)	Ø400 X H500 MM
ADDEADS ON DASES	10.01.00.70./1.07.07.110.115.110.110.170.170
APPEARS ON PAGES	12, 21, 22, 32-41, 93-97, 110-115, 116-119, 136-139

DIMENSIONS



CLEO S APPEARS ON PAGES	W620 X D170 X H1520 MM
CLEOS	W620 X D170 X H1520 MM



AP	PPEARS ON PAGES	87, 89
	TALLBOY	W610 X D600 X H1200 MN
	CHEST OF DRAWERS	W1500 X D500 X H850 MN
	BEDSIDE TABLE	W610 X D500 X H500 MN
III	MENSIONS	



DIMENSIONS	
COFFEE TABLE	Ø800 X H310 MM
SIDE TABLE	Ø400 X H560 MM
APPEARS ON PAGES	79, 80, 105, 106, 108, 109, 142, 143



DIMENSIONS	W600 X D500 X H530 MM
APPEARS ON PAGES	83, 85



DIMENSIONS	
COFFEE TABLE	W1100 X D1100 X H350 MM
SIDE TABLE	W500 X D500 X H510 MM
APPEARS ON PAGES	45, 46, 49, 98, 101, 102, 126, 130, 13

ACESSORIES



DIMENSIONS* 500 X 500 MM

APPEARS ON PAGES 32, 41, 104, 106, 109, 111, 113, 114, 115, 116, 119, 127, 129, 131, 132

*AVAILABLE IN VARIOUS COLOR SCHEMES